

M5 Series Furnaces

M5S*Oil Gun

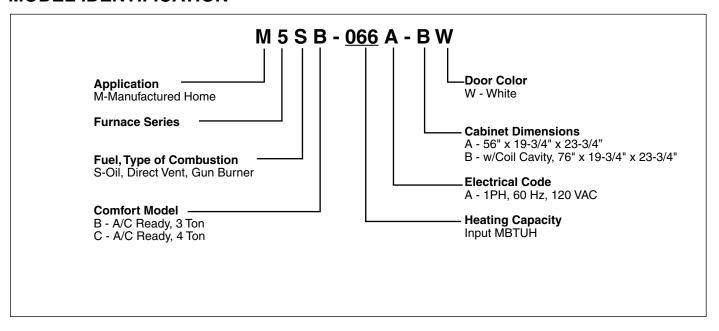
The M5 Series furnace is designed for all sizes of manufactured and modular homes. These units incorporate high efficiency, reliability, and low maintenance. Units may be installed free standing in a utility room or enclosed in an alcove or closet. M5 Series furnaces are available in A/C adaptable or A/C ready, with or without coil cavity box, multiple blower combinations for cooling requirements, and many burner options.



FEATURES and BENEFITS

- Sealed Combustion System: Vents exhaust gas directly outdoors and draws in 100% outside air for the burner.
- Easy Open Pawl Latch: Secures the door firmly for transit, yet allows easy removal for access.
- Choice of Air Conditioning Options: From 2 to 5 tons A/C ready.
- Large, Effective Air Filter: Room air is cleaner with this permanent washable filter.
- **High Efficiency Drum Heat Exchanger:** Delivers optimum heat transfer with low air resistance.
- Appliance Quality Door: Protects against rust and other corrosion. Baked enamel finish allows for easy cleaning.
- Fully Insulated Cabinet: Insures minimized heat loss and quiet operation.
- Reliable Burner: With uniform flame pattern extends life of heat exchanger.

MODEL IDENTIFICATION



SPECIFICATIONS

| Furnace | Input | Output | | E.S.P. | Burner | Comb. | Motor | Motor | A/C Ready | | Shipping | g Weight |
|----------|--------|--------|---------------|--------|---------|--------|-------|-------|-----------|--------|-----------|-----------|
| Model No | MBtu/h | MBtu/h | Nozzle | In WC | Model | Blower | Нр | FLA | Tons | AFUE % | A Cabinet | B Cabinet |
| M5SB 066 | 66 | 56 | .50 Gph, 80°A | 0.3 | Beckett | х | 1/4 | 6 | 3 | | 151 | 165 |
| M5SC 066 | 66 | 56 | .50 Gph, 80°A | 0.3 | AF-10 | x | 1/2 | 7.9 | 4 | 83 | 152 | 167 |
| M5SB 086 | 86 | 73 | .65 Ghp, 80°A | 0.3 | | x | 1/4 | 6 | 3 | 63 | 158 | 173 |
| M5SC 086 | 86 | 73 | .65 Ghp, 80°A | 0.3 | | x | 1/2 | 7.9 | 4 | | 159 | 174 |

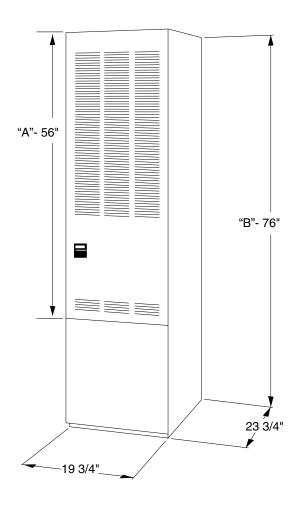
Electrical Supply - 120 volts, 60HZ, 1 Ph.

Fuse or Breaker - 15 amps Temperature Rise - 45° to 75°F

Thermostat Circuit - 24 volts, 60HZ, 30 vac

Normal Anticipator Setting - 0.4

DIMENSIONS



"A" Model without Coil Cabinet
"B" Model with Coil Cabinet

CLEARANCES

| ALL MODELS | CLOSET | ALCOVE |
|--------------------------|--------|--------|
| Front | 6" | 18" |
| Back | 0" | 0" |
| Sides | 0" | 0" |
| Roof Jack | 0" | 0" |
| Тор | 6" | 6" |
| Top and Sides of Duct | 0" | 0" |
| Bottom of Duct | | |
| B Cabinet | 0" | 0" |
| A Cabinet (w/coil box) | 0" | 0" |
| A Cabinet (w/o coil box) | 1/4" | 1/4" |

BLOWER PERFORMANCE

| | | | ESP | | CFM WITHOUT COIL | | | CFM WITH COIL | | | | |
|------------------------------------|------------------|--------|--------|-----|------------------|--------|------|---------------|--------|--------|------|------|
| Model No. | HP/wheel | Speed | (" WC) | Low | Med-Lo | Med-Hi | High | Low | Med-Lo | Med-Hi | High | |
| M5SB 066 M5SB 086 | 1/4 HP 10 x 8 | | 0.1 | | 740 | 950 | 1210 | | 730 | 930 | 1140 | |
| | | | 0.2 | | 730 | 940 | 1190 | | 720 | 920 | 1110 | |
| | | | 0.3 | | 700 | 920 | 1140 | | 690 | 880 | 1050 | |
| | | 3 | 0.4 | | 670 | 880 | 1090 | | 660 | 840 | 990 | |
| | | | 0.5 | | 640 | 840 | 1030 | | 620 | 790 | 930 | |
| | | | 0.6 | | 610 | 780 | 970 | | 580 | 740 | 870 | |
| M5SC 066 1/2 HP M5SC 086 11 x 8 | 1/2 HP | 1/2 HP | 4 | 0.5 | 810 | 960 | 1120 | 1280 | 800 | 940 | 1070 | 1160 |
| | 11 x 8 | " | 0.6 | 760 | 920 | 1080 | 1220 | 750 | 890 | 1010 | 1090 | |

ACCESSORIES

| Description | Part Number |
|--------------------------------------|-------------|
| Blower, 2-3 ton | 903773 |
| Blower, 2-4 Ton | 903413 |
| Blower, 2-5 Ton | 903890 |
| Automatic Cavity Damper | 901083 |
| New England Safety Kit | 901855 |
| Ceiling Rings (2 piece adjustable) | 902521 |
| Transit Vent Kit 12 / carton | 903838 |
| AC Coil Box 20" | 911969A |
| AC Coil Box 24" | 922594 |
| Oil Burner Transformer Isolation Kit | 1018453 |

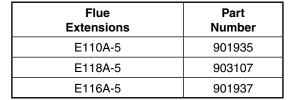
| Vent Kits | Part Number |
|----------------------------------------------------------|-------------|
| VentilAire Soffit Vent Kit | 917201A |
| Air Tube Kit M (high capacity M Series gas/oil furnaces) | 914118 |
| VentilAire III - Sloped 3/12 | 914098B |
| VentilAire IV - Sloped 3/12 | 914229B |

| Plenum Connectors | | Part Number |
|-----------------------|-------------|-------------|
| 11.25 x 13.50 x 0.88 | 12 / carton | 901987A |
| 11.25 x 13.50 x 2.00 | 12 / carton | 901988A |
| 11.25 x 13.50 x 4.25 | 6 / carton | 901989A |
| 11.25 x 13.50 x 6.25 | 6 / carton | 901990A |
| 11.25 x 13.50 x 8.25 | 4 / carton | 901991A |
| 11.25 x 13.50 x 10.25 | 3 / carton | 901992A |
| 11.25 x 13.50 x 12.25 | 3 / carton | 901993A |
| 11.25 x 13.50 x 6.25 | 24 / carton | 902681A |

| Slope Flas | Part Number | |
|---------------|----------------|--------|
| 2.5" in 12" | - 4 / carton | 903893 |
| 3" in 12" | - 4 / carton | 903894 |
| 4" in 12" | - 2 / carton | 903895 |

| Roof Jack | Part Number |
|------------|----------------|
| FAW1523-0A | 903658 |
| FAW2135-0A | 903659 |
| FAW2747-0A | 903660 |
| SAW3563-2A | 903664 |
| SAW5195-2A | 920638 |
| SAW2747-4A | 903678A |
| SAW3563-4A | 903665A |
| SAW5195-4A | 903666A |

| Stainless Steel | Part Number |
|--------------------|----------------|
| FAW 2135-0S | 903671 |
| SAW 2135-2S | 903672 |
| SAW 3563-2S | 903673 |
| SAW 5195-4S | 903674A |









GENERAL TERMS OF LIMITED WARRANTY

Nortek Global HVAC, LLC will furnish a replacement for any part of this product which fails in normal use and service within the terms and conditions of the warranty.

For complete details of the Limited Warranty, including applicable terms and conditions, see your local installer or contact the Nortek Global HVAC, LLC warranty department for a copy.

Before purchasing this appliance, read important energy cost and efficiency information available from your retailer. Specifications and illustrations subject to change without notice and without incurring obligations. Printed in U.S.A (01/2022)